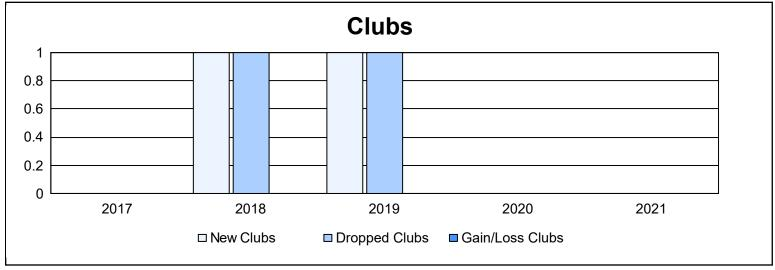
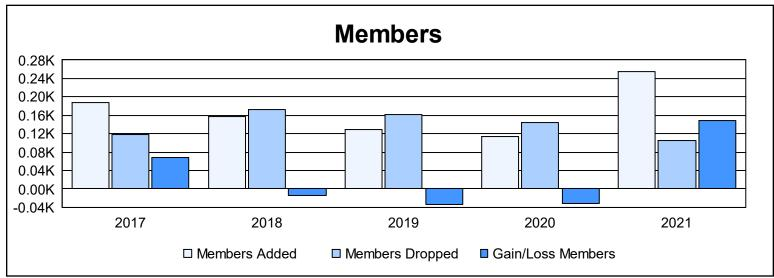
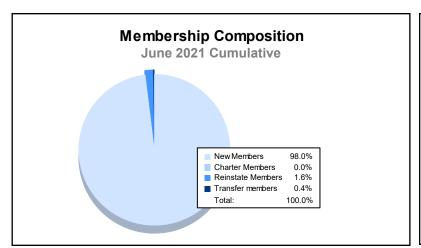
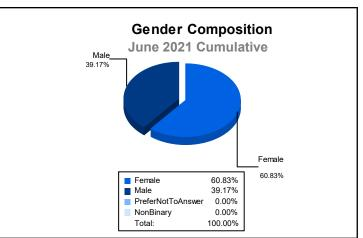
District 60 B As of June 2021 Cumulative

Year	New Clubs	Dropped Clubs	Gain/ Loss Clubs	New Members	Charter Members	Reinstate Members	Transfer Members	Total Member Added	Total Members Dropped	Gain/ Loss Members
2016-2017	0	0	0	181	0	3	3	187	118	69
2017-2018	1	1	0	124	25	7	2	158	173	-15
2018-2019	1	1	0	89	30	7	2	128	162	-34
2019-2020	0	0	0	108	0	4	2	114	145	-31
2020-2021	0	0	0	250	0	4	1	255	106	149
Average	0	0	0	150	11	5	2	168	141	28









MBR0065 Page 2 of 2 11/15/2021 2:31:37AM